

Floor Plans Site Map Summary Area Info **Photos** Aerial Two Blocks from I-75
North & South Access

SALE PRICE: \$699,000.00 (\$38.61/SF) Owner Financing Available

LEASE RATE: \$7,200.00/mo NNN (\$4.77/SF) Estimated Insurance - \$0.56/SF, Estimated Taxes - \$0.57/SF

CONTACT

Lan Heath 478-746-9421 Office 478-731-5899 Cell lheath@fickling.com Larry E Crumbley, CCIM, SIOR, CPM 478-746-9421 Office 478-737-3381 Cell lcrumbley@fickling.com





Summary Area Info Photos Floor Plans Aerial Site Map

PROPERTY INFORMATION

BUILDING

Frontage:

Property Address: 1180 Eisenhower Parkway

Macon, GA 31206

Total Size: 18,104 SF

Year Built: 1981, 1987

Taxes: \$10,290 (2024 est.)

Topography: Level at front, steep grade to rear

Utilities: All Available

Ceiling Height: 8' - 12'

Loading Docks: 1 dock high, 5 drive in

Parking: 65 spaces, paved

Traffic Count: Eisenhower Parkway - 22,500 VPD

SITE

Site Size: 1.19 Acres

Parcel IDs: P091-0434, P091-0467, P091-0431

County: Bibb

Zoning: C-2

SALE PRICE: \$699,000.00 (\$38.61/SF)

Owner Financing Available

LEASE RATE: \$7,200.00/mo NNN (\$4.77/SF)

Estimated Insurance - \$0.56/SF, Estimated Taxes - \$0.57/SF

Demographics 2024	1 Mile	3 Miles	5 Miles
Population	7,562	47,615	84,045
Avg HH Income	\$31,328	\$46,402	\$59,229
Median Age	36.4	35.0	35.4

CONTACT

Lan Heath 478-746-9421 Office 478-731-5899 Cell lheath@fickling.com Larry E Crumbley, CCIM, SIOR, CPM

235

478-746-9421 Office 478-737-3381 Cell lcrumbley@fickling.com






Summary Area Info Photos Floor Plans Aerial Site Map

Property consists of 18,104 SF building situated on 3 parcels totaling 1.19 Acres, all lots are zoned C-2. Site has level topography at front of lot, with a steep grade to the rear. Frontage is 235' on Eisenhower Parkway. Utilities to site include water, sewer, power, gas, & data.

Building has excellent visibility on one of Macon's high traffic corridors, and is easily accessible to I-75 northbound and southbound. Office buildings were constructed in 1981 & 1987, and consist of multiple offices, restrooms, work areas, conference rooms, and a basement storage/warehouse area. Building has one (1) dock high door and five (5) drive in doors.

Nearby businesses include Econo Auto Painting, Trench Guys, Westgate Industrial Park, and several other retail, office, and fast-food restaurant locations.







CONTACT

Lan Heath 478-746-9421 Office 478-731-5899 Cell lheath@fickling.com Larry E Crumbley, CCIM, SIOR, CPM 478-746-9421 Office 478-737-3381 Cell lcrumbley@fickling.com





Summary

Area Info

Photos

Floor Plans

Aerial

Site Map















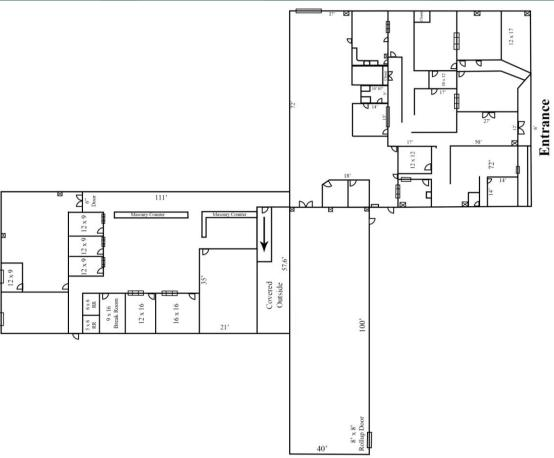
CONTACT

Lan Heath 478-746-9421 Office 478-731-5899 Cell lheath@fickling.com Larry E Crumbley, CCIM, SIOR, CPM 478-746-9421 Office 478-737-3381 Cell lcrumbley@fickling.com





Summary Area Info Photos Floor Plans Aerial Site Map



*All measurements and all calculations of area are approximate and not guaranteed

CONTACT

Lan Heath 478-746-9421 Office 478-731-5899 Cell lheath@fickling.com Larry E Crumbley, CCIM, SIOR, CPM 478-746-9421 Office 478-737-3381 Cell lcrumbley@fickling.com





Summary Area Info Photos Floor Plans Aerial Site Map

AERIAL



CONTACT

Lan Heath 478-746-9421 Office 478-731-5899 Cell lheath@fickling.com Larry E Crumbley, CCIM, SIOR, CPM 478-746-9421 Office 478-737-3381 Cell lcrumbley@fickling.com



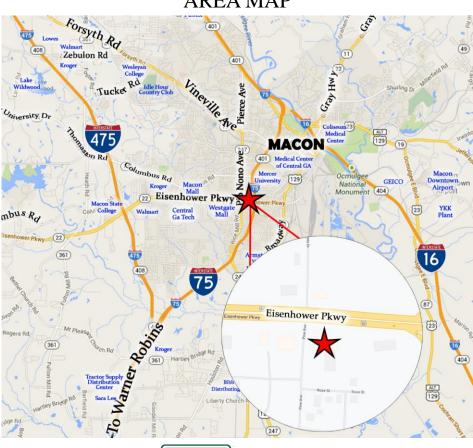


Floor Plans Aerial Site Map Summary Area Info **Photos**

SITE MAP

AREA MAP





CONTACT

Lan Heath 478-746-9421 Office 478-731-5899 Cell lheath@fickling.com

Larry E Crumbley, CCIM, SIOR, CPM 478-746-9421 Office 478-737-3381 Cell lcrumbley@fickling.com

